
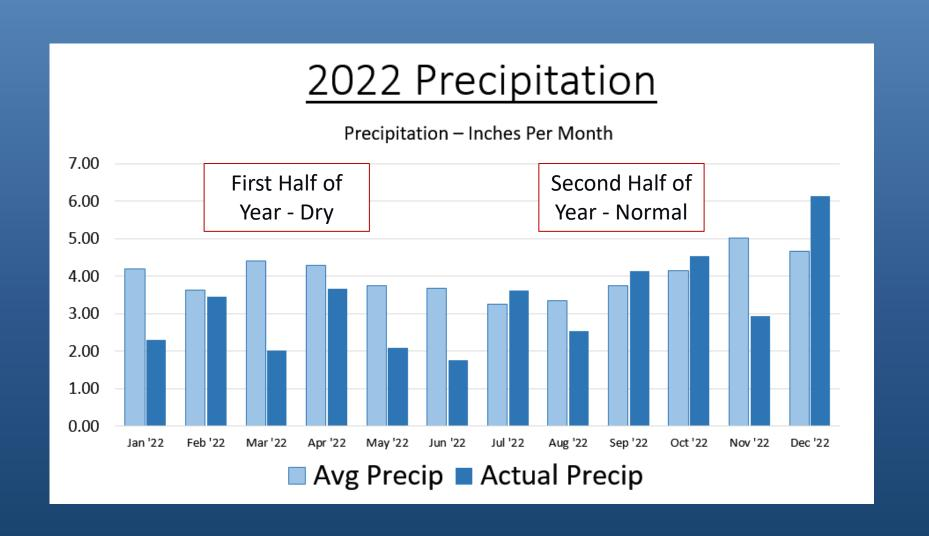
Portsmouth Water – 2022 Year in Review



Safe Water Advisory Group March 7, 2023

2022 Weather



U.S. Drought Monitor

Current Map Maps Data Summary About Conditions & Outlooks En Español NADM

Home > New Hampshire

New Hampshire



Map released: Thurs. February 23, 2023

Data valid: February 21, 2023 at 7 a.m. EST

Intensity

None

D0 (Abnormally Dry)

D1 (Moderate Drought)

D2 (Severe Drought)

D3 (Extreme Drought)

D4 (Exceptional Drought)

No Data

Authors

United States and Puerto Rico Author(s):

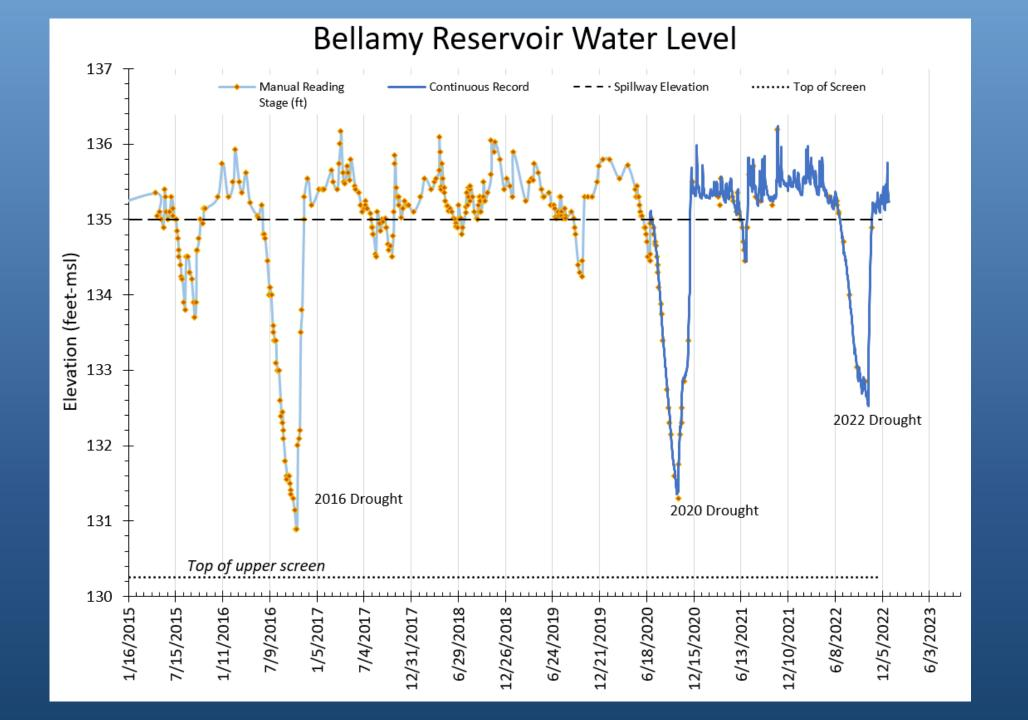
Richard Heim, NOAA/NCEI

Pacific Islands and Virgin Islands Author(s):

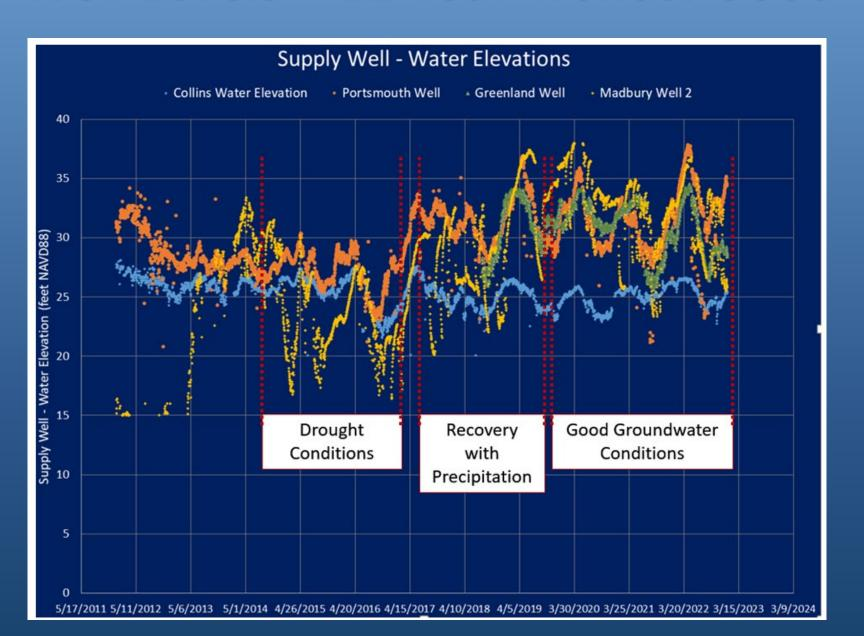
Rocky Bilotta, NOAA/NCEI

2022 Weather Summary (Boston Globe)

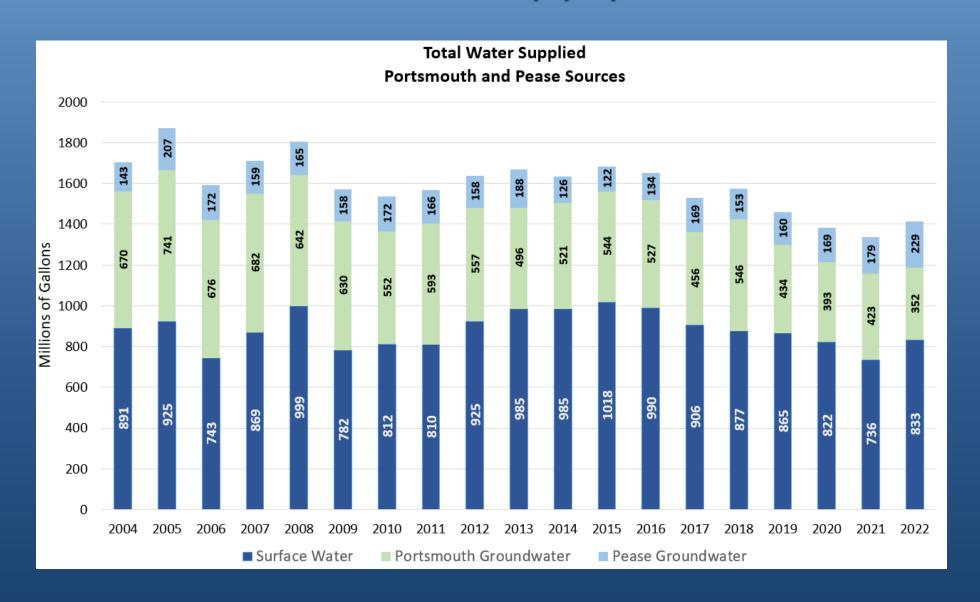
- Average Temperature was 53.7 degrees
 - 1.7 degrees above normal (since 1872)
- July 3rd warmest (150 years)
- August 3rd warmest (150 years)
- November 7th warmest (150 years)

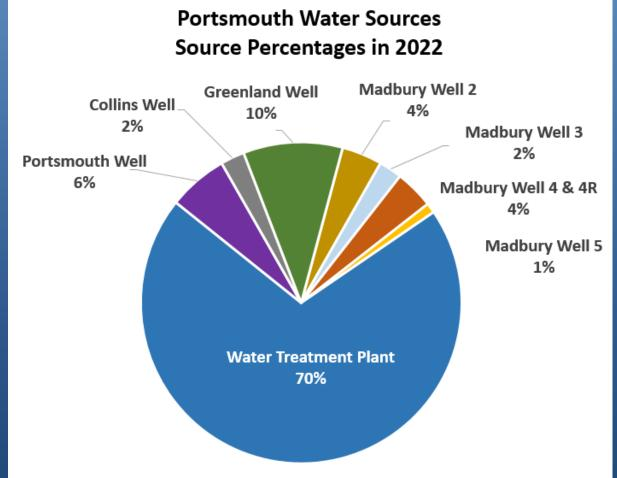


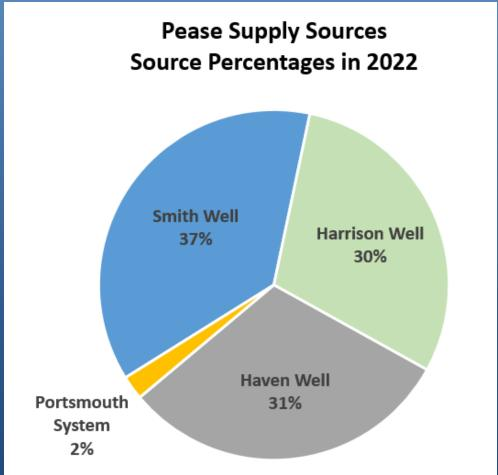
Well Levels – 12 Year Trends: Good



Water Supply

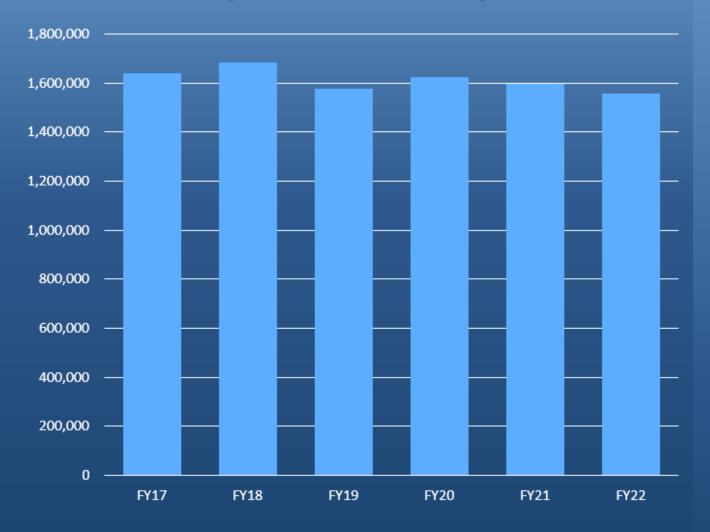






Water FY Sales Trend (Total Units)

	Water Units Billed
FY17	1,640,856
FY18	1,682,823
FY19	1,576,453
FY20	1,624,340
FY21	1,583,537
FY22	1,551,734



Water Efficiency Rebates — Through FY22 1,496 Total Rebates

City of Portsmouth - Water and Sewer Division Water Efficiency Rebate Program - Status Report





Date: 6/20/2022

Total Rebates Issued

									Rebate/	Total
Rebate Type	FY16	FY17	FY18	FY19	FY20	FY21	FY22	TOTAL	each	Rebates
Low-Flow Toilet	253	368	161	79	102	98	87	1148	\$100	\$114,800
High-Efficiency Washing Machine	34	24	26	36	68	95	65	348	\$150	\$52,200
	287	392	187	115	170	193	152	1496		\$167,000

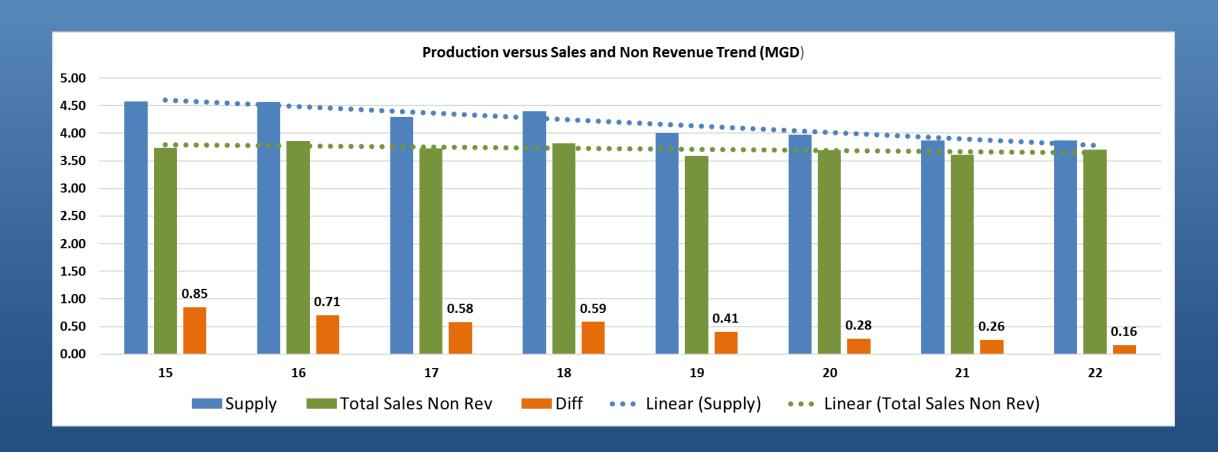
Portsmouth Water Savings Estimate — As of June 1, 2022

- Typical Family of Four, each flushing 4x/day:
 - 3.5 gallon toilet = 56 gallons/day
 - 1.28 gallons toilet = 20.5 gallons/day
 - Savings of 13,000 gallons/year
- One Load of Laundry a Day:
 - Older Top Loading Washer = 40 gallons/day
 - High Efficiency Washer = 13 gallons/day
 - Savings of 10,000 gallons/year

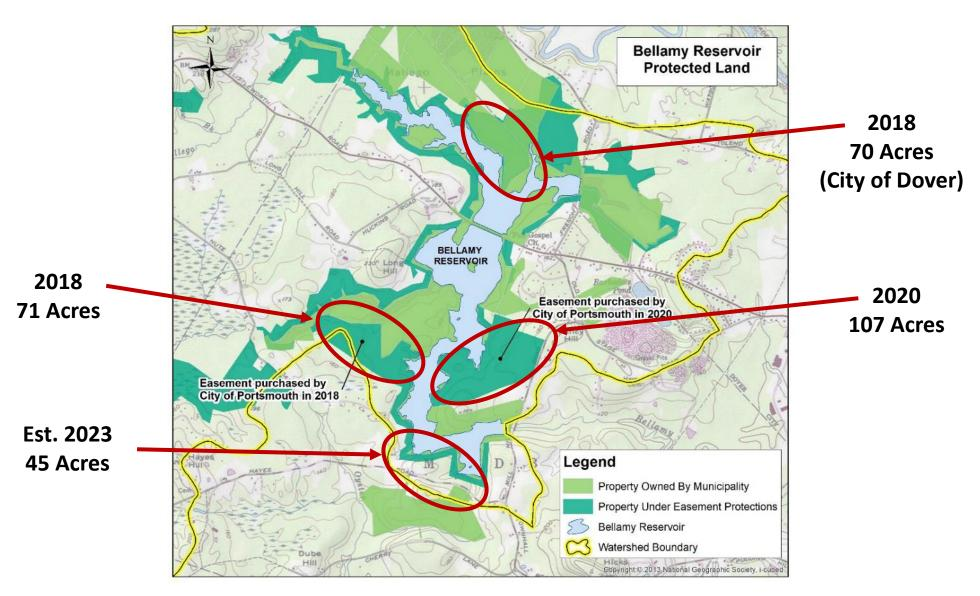
		Gal/Day	
		Saved per	Total
Rebate Type	TOTAL	Rebate	Gal/Day
Low-Flow Toilet	1,148	36	40,754
High-Efficiency Washing Machine	348	27	9,396
	1,496		50,150

- 50,150 Gallons per day savings
- 18.3 Million gallons per year
- Reduction of 1.4% of water demand

Water Balance



Portsmouth – Bellamy Reservoir Source Water Protection Efforts



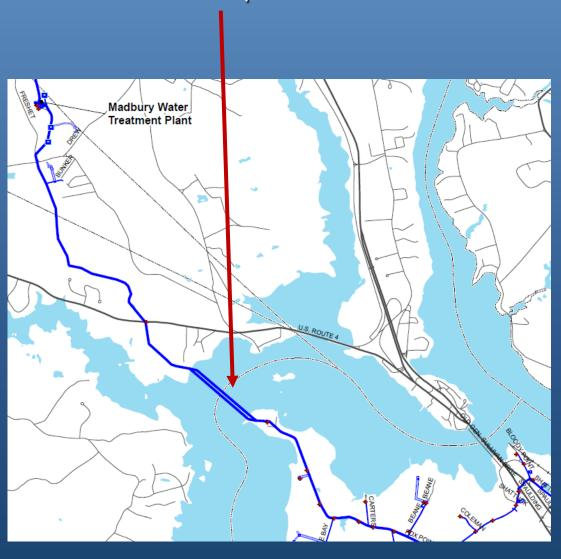
							1			1 15 1		1 191	1 19 1
SOURCE WATER PRO				_								,	
LAND AND EASEMEN	NT PURCHASE RECORD												
		,									4	,	
SOURCE	PARCEL/ PROJECT NAME	DATE PROTECTED	PROTECTION	PORTSMOUTH ROLE	BOOK & PAGE	ACRES	PROXIMITY TO SOURCE	CITY FUNDS	DWGTF	GBRPP	OWNER FUNDS	TOWN FUNDS	TOWN
Harrison Well	Sherburne Rd Property	5/21/2003	City Property	Owner	4035-2172	4.34	Adjacent to Harrison Well Parcel						
Bellamy Reservoir	Souther Property	3/15/2018	Dover Owned	None	1506-295	69.3	Adjacent to Reservoir	\$0			1	\$125,000	Dover
Bellamy Reservoir	Olson Easement	12/18/2018	Conservation Easement	t Easement Holder	4624-0179	70.8	Adjacent to Reservoir	\$223,130	\$200,000				Madbury
Bellamy Reservoir	Haley-Rubinstein-Goodwill	2/21/2020	Conservation Easement	t None	4735-874	210	Watershed	\$10,000	?			?	Barrington
Bellamy Reservoir	Duffy Easement	12/29/2020	Conservation Easement	t Easement Holder	4851-456	107	Adjacent to Reservoir	\$271,403	\$283,600	\$11,504	\$1,000	\$0	Madbury
Greenland Well	Chick Property	11/6/2020	Portsmouth Property	Owner	6191-124	3.11	Within 400 ft SPA of Well	\$220,000					Greenland
Bellamy Reservoir	Fernald Property		Conservation Easement	t Easement Holder		45	Adjacent to Reservoir				1		Madbury
1													

Collins Well Upgrades



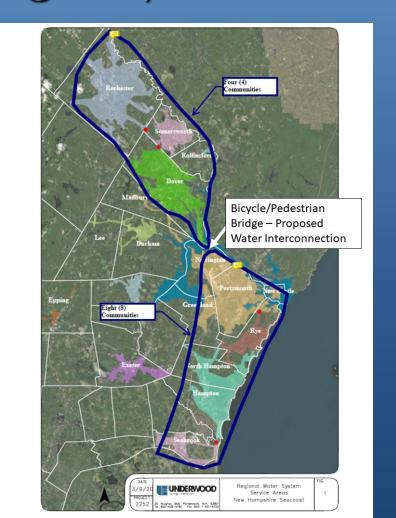
- New well complete and well screen installed
- Well purging/cleaning this week and next
- Pump testing complete
- Awaiting response from NHDES regarding approval

Little Bay Water Transmission Main Replacement



- Wetlands permit proceeding with NHDES
- Working with landowners for construction site access agreements
 - Town of Durham:
 - Wagon Hill
 - 180 Piscataqua Way
 - Newington Town property
- Bid in June/July 2023
 - Allow time for contractor to procure pipe
- Construction, winter of 2023/2024

Portsmouth – Dover Emergency Interconnection







Commission Members

Senator Chuck Morse

Senator Tom Sherman, Vice Chair

Bruce Cohen, NH State Representative

Linda Gould, NH State Representative January 18, 2022

Brian Goetz

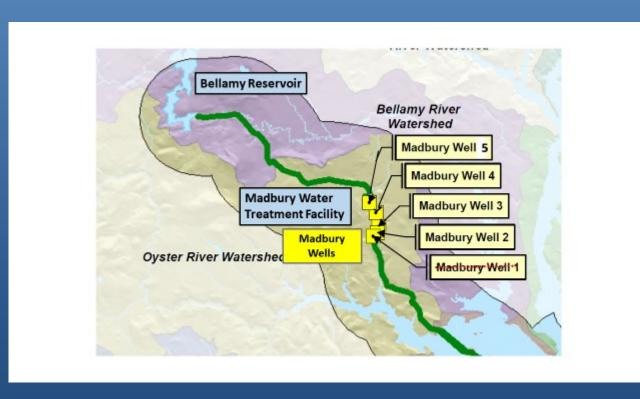
(bfgoetz@cityofportsmouth.com)

Deputy Director Portsmouth Water Works 680 Peverly Hill Road Portsmouth, NH 03801

Subject: Portsmouth - Dover Emergency Interconnection


- (<u>I.storer@dover.nh.gov</u>)
 Community Services Director
 Dover Water Department
 271 Mast Road
 Dover, NH 03820
- \$223,000 grant to fund design of pipe across bicycle/pedestrian bridge
- \$7.2 Million cost estimate
- \$3.5 Million Congressional Earmark for Construction
- We will continue to pursue other grant funds to pay for construction

Madbury Well Upgrades




- Complete
 - Well 4R
 - New Well 5

Water Quality



 Both water systems met all drinking water standards in 2023



PEASE WATER TREATMENT FACILITY PFAS RESULTS - POST TREATMENT

SAMPLED	PFAS*	Gallons Treated
4/27/2021	ND	2,717,039
5/4/2021	ND	4,354,049
5/11/2021	ND	6,387,665
5/12/2021	ND	6,830,373
5/18/2021	ND	9,391,617
6/15/2021	ND	23,133,046
7/19/2021	ND	41,445,555
8/4/2021	ND	52,901,428
8/5/2021	ND	53,782,078
8/11/2021	ND	58,558,918
8/18/2021	ND	64,975,798
8/25/2021	ND	69,830,038
9/15/2021	ND	86,914,498
10/13/2021	ND	106,446,219
11/17/2021	ND	123,708,814
12/14/2021	ND	135,102,720
1/12/2022	ND	145,754,577
2/10/2022	ND	160,343,640
2/16/2022	ND	163,485,793
3/16/2022	ND	174,946,090
4/13/2022	ND	189,692,270
5/17/2022	ND	207,992,500
6/16/2022	ND	228,834,350
7/18/2022	ND	256,890,179
8/16/2022	ND	287,679,548
9/20/2022	ND	315,416,836
10/19/2022	ND	332,261,840
11/16/2022	ND	345,721,188
12/14/2022	ND	359,024,412
* NH Regulated PEAS (DEON DEOS	DELLUS & DENIA)

^{*} NH Regulated PFAS (PFOA, PFOS, PFHxS & PFNA)
ND = None Detected at Method Detection Limit (2 ppt)

Pease Water PFAS Treatment System Performance



PFAS Average – 12 Month Rolling New Hampshire Regulated Compounds - All Sources In Compliance (January-December 2022)

	Parts Per Trillion (PPT)	NH MCL	RAW*	MADBURY WTP FINISHED	MADBURY WELL 2	MADBURY WELL 3	MADBURY WELL 4	PORTSMOUTH WELL	COLLINS WELL	GREENLAND WELL	PEASE WTP
PFHxS	ng/L	18	0	0	0	0	0	7	2	1	0
PFOS	ng/L	15	0	0	0	0	0	5	3	4	0
PFOA	ng/L	12	3	2	4	3	0	5	3	4	0
PFNA	ng/L	11	0	0	0	0	0	0	0	0	0